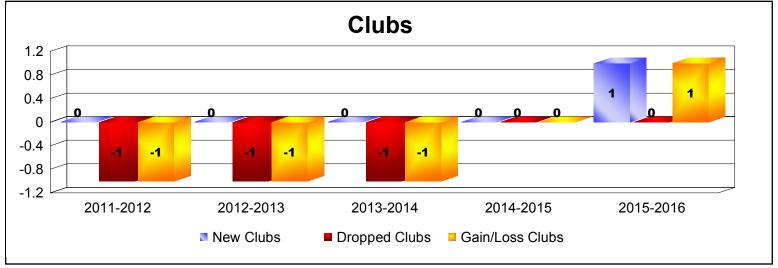
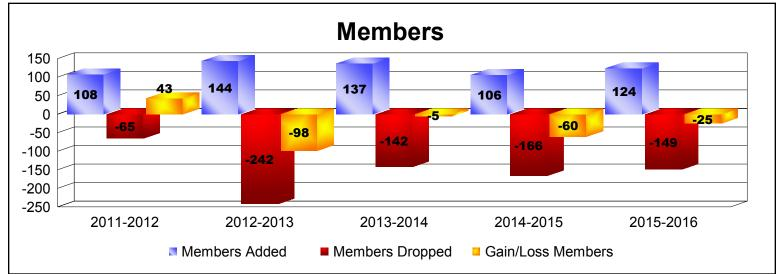
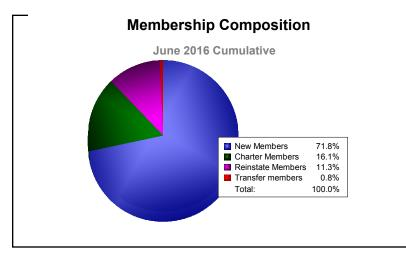
District 110AZ

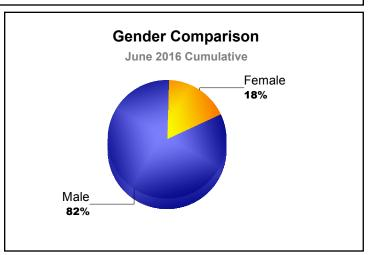
As of June 2016 Cumulative

Year	New Clubs	Dropped Clubs	Gain/ Loss Clubs	New Members	Charter Members	Reinstate Members	Transfer Members	Total Member Added	Total Members Dropped	Gain/ Loss Members
2011-2012	0	-1	-1	97	0	2	9	108	-65	43
2012-2013	0	-1	-1	132	0	8	4	144	-242	-98
2013-2014	0	-1	-1	132	0	4	1	137	-142	-5
2014-2015	0	0	0	95	0	8	3	106	-166	-60
2015-2016	1	0	1	89	20	14	1	124	-149	-25
Average	0	-1	0	109	4	7	4	124	-153	-29









MBR0065 Page 1 of 1 9/15/2016 10:42:40AM